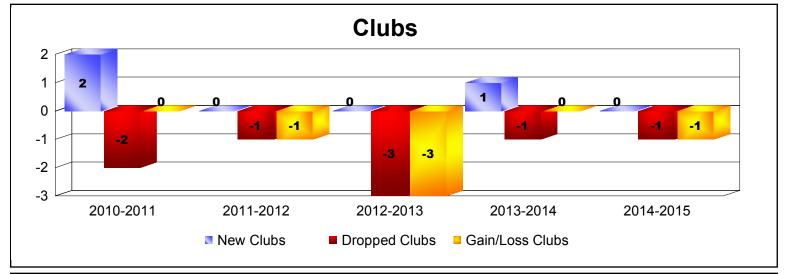
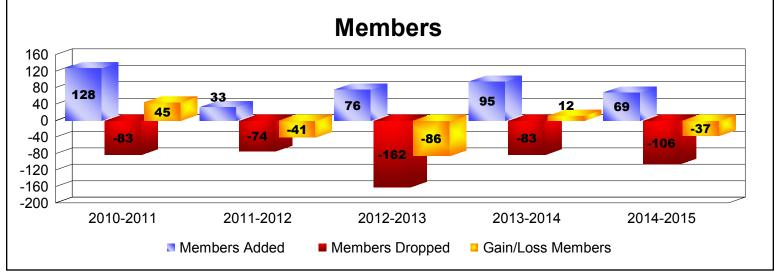
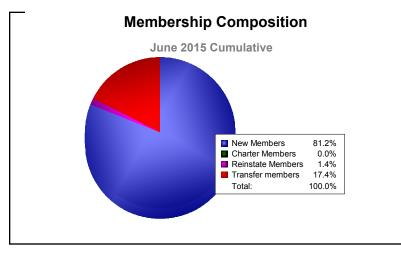
District 104 H

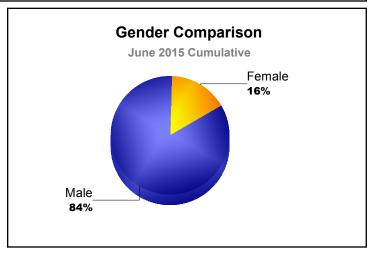
As of June 2015 Cumulative

Year	New Clubs	Dropped Clubs	Gain/ Loss Clubs	New Members	Charter Members	Reinstate Members	Transfer Members	Total Member Added	Total Members Dropped	Gain/ Loss Members
2010-2011	2	-2	0	75	49	1	3	128	-83	45
2011-2012	0	-1	-1	33	0	0	0	33	-74	-41
2012-2013	0	-3	-3	72	0	2	2	76	-162	-86
2013-2014	1	-1	0	64	27	2	2	95	-83	12
2014-2015	0	-1	-1	56	0	1	12	69	-106	-37
Average	1	-2	-1	60	15	1	4	80	-102	-21









MBR0065 Page 1 of 1 7/23/2015 9:12:51AM